
Industrial LED Light Bar

The WLB92: Rugged durability for the factory—Design aesthetics for an office.

- Increase worker productivity and ergonomics with bright, high-quality, uniform light
- Durable light stands up in your environment with a rugged metal housing and shatterproof light cover
- No maintenance time or cost with long-life, energy-efficient LEDs and driver circuitry
- Flexibility to place light where needed with ac and dc models
- Easy installation with variety of mounting options: surface, swivel, snap and hanging brackets
- AC models are DLC certified, have a five year warranty and are rebate eligible







Advanced LED lighting for your factory, flexibility for you.

With the WLB92, there are a variety of mounting options, ac and dc models and a dimming function available to suit your lighting needs.



BANNER

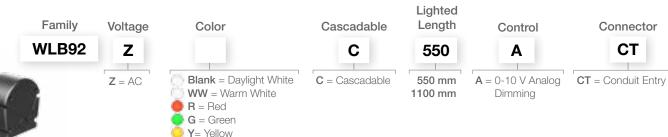


BANNER

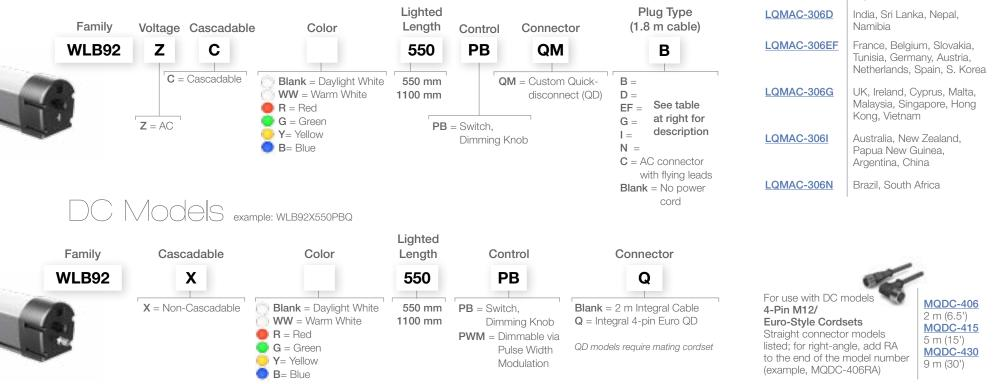
WLB92 Industrial LED Light Bar

AC CONduit Models example: WLB92ZC550ACT

B= Blue



AC Quick-Disconnect Models example: WLB92ZC550PBQMB



Accessories

models using QM connector

LQMAC-306

LQMAC-306B

AC Power Cordset 1.8 m (6') for use with

Flying Leads

Japan, Taiwan

North & Central America,




Robotic Work Cell Lighting

High-Quality LED Lights Improve Quality Inspection



WLB92 Industrial LED Light Bar



Talk with an app engineer. Get product specs. Order now. 1-888-373-6767 • bannerengineering.com



BANNEF more sensors, more solutions

Minneapolis, MN